

On Data Suite PEIMS Forum


Federal PLUS PEIMS Collaboration with ODS Reports 2/2/2024



Xochitl Salazar

xochitlsalazar@tomballisd.net
Director of Federal Programs
Tomball ISD
8 years at TISD





Kenneth Cloud

kennethcloud@tomballisd.net

PEIMS Coordinator

Tomball ISD

6 years at TISD

Agenda



In today's training, participants will learn and understand:

- Federal Programs: Collaboration
- Cross-department Communication
- Examples
- What Tomball PEIMS Team is working on now in ODS.



Agenda



- ❖ Title I, Part A Improving Basic Programs
- ❖ Title II, Part A Supporting Effective Instruction
- * Title III, Part A English Language Acquisition, Language Enhancement and Academic Achievement Act (ELA)
- ❖ Title IV, Part A Student Support and Academic Enrichment
- ❖ IDEA Individual with Disabilities Education Act of 2004
- **❖ Perkins V** − Strengthening CTE for 21st Century



Federal Programs Collaboration With PEIMS and ODS



Federal Programs Collaboration

Aligning with federal guidelines Maximizing program benefits

Open Door Policy

Encouraging open communication Fostering ideas and feedback exchange

Terminology

Standardizing language for clarity Avoiding misunderstandings

Process

Adhering to established workflows

Maintaining data integrity and efficiency

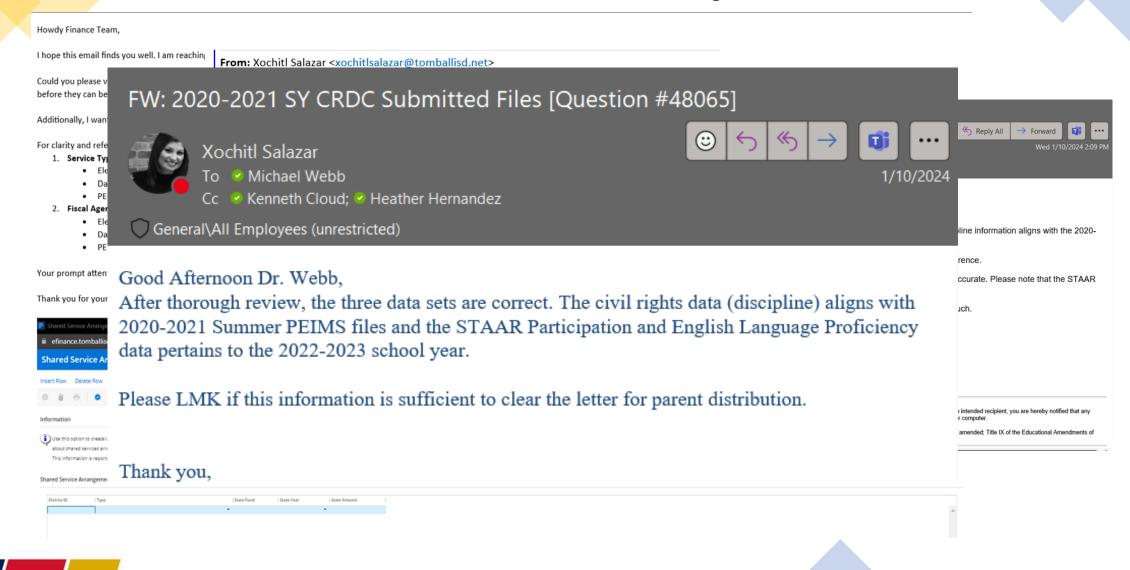
Federal + PEIMS District Collaboration

Synergizing for compliance and accuracy Regular meetings and shared goals



Communication Examples





ECO Dis Data



PEIMS TAC Code	Description	Eco-Dis Status	Generates Title I Funding
00	Not identified As Economically Disadvantaged	No	No
01	Eligible For Free Meals Under The National School Lunch And Child Nutrition Program	Yes	Yes
02	Eligible For Reduced-price Meals Under The National School Lunch And Child Nutrition Program	Yes	Yes
	Other Economic Disadvantage, Including: a) from a family with an annual income at or below the official federal poverty line, b) eligible for Temporary Assistance to Needy Families (TANF) or other public assistance, c) received a Pell Grant or comparable state program of need-based financial assistance, d) eligible for programs assisted under Title II of the Job Training Partnership Act (JTPA), or e) eligible for benefits under the Food Stamp Act of 1977	Yes	No

When is Federal Funding Codes Submitted in PEIMS



The first time your district submits data to Generating Federal Funding is in Fall PEIMS. This data pulled includes every student who is enrolled on Snapshot day, which is the Last Friday of October. The primary student coding scores are going to come from your Child Nutrition Department NSLP Application.

This coding is an indication of inadequate financial condition of an individual's family, as determined by family income, number of family members/dependents, participation in public assistance programs, and/or other characteristics considered relevant by federal, state, and local policy.

	Code	Translation
00		Not identified As Economically Disadvantaged
01		Eligible For Free Meals Under The National School Lunch And Child Nutrition Program
02		Eligible For Reduced-price Meals Under The National School Lunch And Child Nutrition Program
99		Other Economic Disadvantage, Including: a) from a family with an annual income at or below the official federal poverty line, b) eligible for Temporary Assistance to Needy Families (TANF) or other public assistance, c) received a Pell Grant or comparable state program of need-based financial assistance, d) eligible for programs assisted under Title II of the Job Training Partnership Act (JTPA), or e) eligible for benefits under the Food Stamp Act of 1977



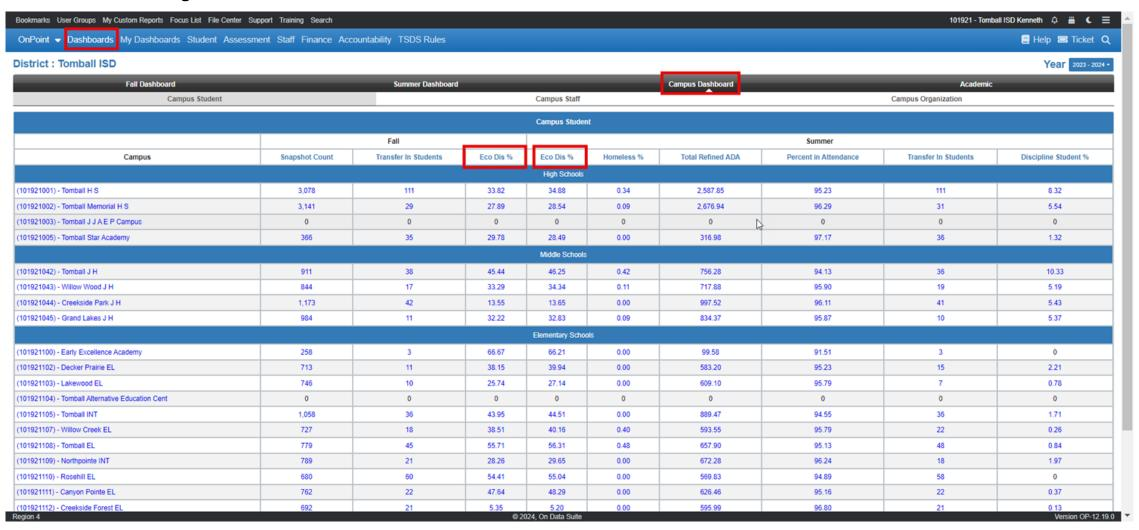


ODS Reports Tomball Federal Team Uses

Bookmarks User Groups My Custom Reports Focus List File Center Support Training Search				101921 - Tomball ISD Kenneth 🗘	≝ € ≡
OnPoint Dashboards My Dashboards Student Assessment Staff Finance Accountability TSDS Rules				🖺 Help 🔳	Ticket Q
Dyslexia Gifted and Talented Regional Day School Program for the Deaf Section 504 Special Education (SPED) BillingualESL Emergent Bilingual (EB) Billingual English as a Second Language (ESL) Alternative Bilingual Language Program Alternative ESL Language Program Title I Part A Schoolwide Program	19 154 0 33 58 115 0 113 0	2.75% 22.25% 0.00% 4.77% 8.38% 16.62% 0.00% 16.33% 0.00% 0.00%	Speech Therapy Homebound Hospital Class Mainstream Resource Room VAC Off Home Campus State School Residential Care Self Contained Full-Time Early Childhood Nonpublic Day School	22 0 0 20 7 0 0 0 0 9	37,93% 0.00% 0.00% 0.00% 34,45% 12,07% 0.00% 0.00% 0.00% 0.00% 0.00% 0.00% 0.00%
Targeted Assistance Targeted Assistance Previously Participated Title I Homeless Neglected Student Indicators (2023 - 2024 Fall PEIMS file loaded 01/17/2024) At-Risk	0 0 0 0 0	0.00% 0.00% 0.00% 0.00% Percent 22.83%	College and Career Readiness School Models (2023 - 2024 Fall PEIMS file loaded 01/17/2024) Associate Degree Does not include leavers Early College High School (ECHS) New Tech P-Tech T-Stern	Count 0 0 0 0 0 0 0 0 0 0 0 0 0 0 0 0 0 0 0	Percent 0.00% 0.00% 0.00% 0.00% 0.00%
Foster Care IEP Continuer Immigrant Intervention Indicator Migrant Military Connected Transfer In Students Linschooled Asyles (Zefune)	0 0 114 61 0 1 21	0.00% 0.00% 16.47% 8.81% 0.00% 0.14% 3.0347%	Staff Information (2023 - 2024 Fall PEIMS file loaded 01/17/2024) Administrative Support Teacher Educational Aide Auxiliary	Count 13 46 7 0	Percent 19.70% 69.70% 10.61% 0.00%
Economic Disadvantage Economic Disadvantage Total Free Meals Reduced-Price Meals Other Economic Disadvantage Homeless and Unaccompanied Youth Homeless Status Total Shelter Doubled Up Unsheltered Hotel/Motel Not Unaccompanied Youth Is Unaccompanied Youth	37 22 4 11 0 0 0 0 0	5.35% 3.18% 0.58% 1.59% 0.00% 0.00% 0.00% 0.00% 0.00% 0.00%			
Region 4		© 2024, On Data	a Suite	Ver	sion OP-12.19.0



ODS Reports Tomball Federal Team Uses



Free and Reduced Lunch Application





reduced-price meals through the National

school during the 2021-2022 school year.

Receiving free meals at school does not

automatically qualify a child for P-EBT.

School Lunch Program (NSLP) at their Texas

Eligibility for free or reduced-price meals is determined in the following ways

- NSLP household meal application for P-EBT received by April 29, 2022 and approved by the child nutrition department.
- (V) Direct certification, details are below.
- Frovision (CEP) or Provision 2 (P2) school.

What action do families need to take?

- 1. Determine if you need to submit a household application for free or reduced-price meals:
 - . If you believe your family is income eligible for free or reduced-price meals, submit an NSLP household meal application to your child's school.
 - . Not sure if you are income eligible? Use the Income Eligibility Calculator here: www.SquareMeals.org/IEC

You DO NOT need to submit an NSLP household meal application if:

- Your child has been directly certified
 - . Your child or household is approved for SNAP, Medicaid, TANF, federally funded Head Start or Early Head Start, or your child has foster, migrant, or homeless status.
- Your child is enrolled at a CEP or P2 school.
 - . If you are unsure if your child is enrolled at a CEP or P2 school, contact the child nutrition department.
- 2. Report COVID-19 related absences to your child's school.
 - If your child was absent in the 2021-2022 school year due to COVID-19 illness, exposure, or quarantine; make sure the school knows the absence was caused by COVID-19.



TEXAS DEPARTMENT OF AGRICULTURE COMMISSIONER SID MILLER

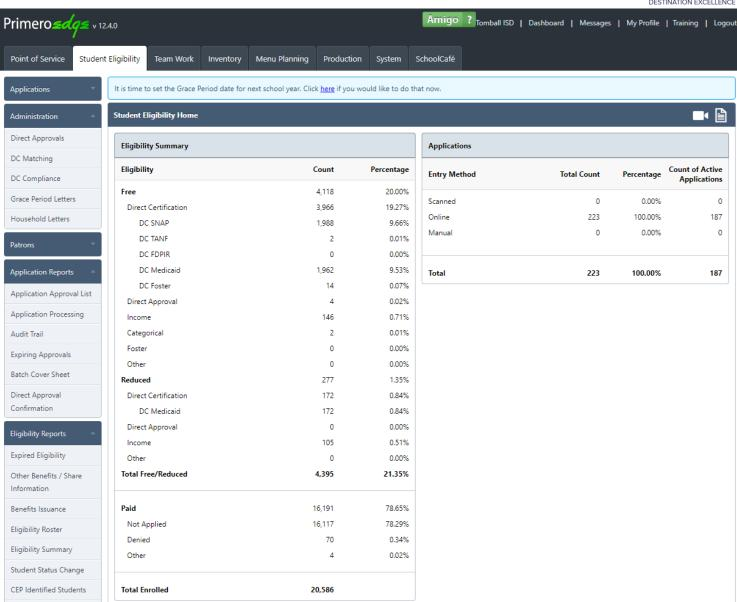


This product was funded by USDA. This institution is an equal opportunity provider.



Updated 3/24/2022

Percent Economically



COVID Relief Federal Funds



- Elementary and Secondary School Emergency Relief Fund (ESSER)
- ESSER I Section 18003 of Division B of the Coronavirus Aid, Relief, and Economic Security (CARES) Act
- ESSER II Section 313 of the Coronavirus Response and Relief Supplemental Appropriations (CRRSA) Act
- * ESSER III Section 2001 of the American Rescue Plan (ARP) Act
- ❖ ESSER Supplemental Section 2001 of the American Rescue Plan (ARP) Act



USDE CROSS ACT Compliance Report



	266	281	282	283	Total
	200	201	202	200	100
did this LEA use ESSER (ESSER I, ESSER II and/or ARP ESSER) funds to support learning recovery or					
eleration for student groups who were disproportionately impacted by the COVID-19 pandemic?	no	no	no	yes	
Is this program available to all students?	110	1.0	110	no	
If no, indicate the number of students this program serves at full capacity				463	463
Total unique headcount of students that participated in this activitue				1130	113
a. Students with one or more disabilities: # Enrolled elicible at idente at LEA in subgroup		1		2296	229
a. Students with one or more disal					
USDE ESSER CROSSACT Report				161	16
b. L				6595	659
t. Evidence-based summer learning or summer enrichment p. Low-income students: # Eligible studer	programs			261	26
-				2757	275
c. English learners: # Eligible studer 2. Evidence-based afterschool programs				244	24
d. Stu				52	52
3. Extended Instructional Time (including extended school o	au or school we	ek or school vear)			
. Students in foster care: # Eligible studer	_,			0	0
4. Evidence-based high dosage tutoring				Ō	Ō
e. Migratory students: # Eligible studer				Ō	Ō
F. Chudanta averagion	_			27	27
f. Students experiencing homeles 5. Early childhood education program expansion or enhance	ement				
· · · · · · · · · · · · · · · · · · ·				1	1
a. American 6. Full–Service Community Schools				55	55
g. American Indian/Alaska Native: # Elij					
7. Purchasing educational technology				0	0
				1756	175
h. Asian: # Eligible studer				48	48
i. Black от жители жителениять на ситопес епуще вкаселка ак сеж ит варугоару				1238	123
i. Black or African American: # Eligible students in subgroup receiving or supported by the educational					
technology				39	39
j. Hispanid/Latino: # Enrolled eligible students at LEA in subgroup				7045	704
j. Hispanid/Latino: # Eligible students in subgroup receiving or supported by the educational technology				269	26
k. Native Hawaiian or Other Pacific Islander: # Enrolled eligible students at LEA in subgroup				19	19
k. Native Hawaiian or Other Pacific Islander: # Eligible students in subgroup receiving or supported by the					
educational technology				0	0
I. White: # Enrolled eligible students at LEA in subgroup				10295	102
I. White: # Eligible students in subgroup receiving or supported by the educational technology				90	90
m. Two or more races: # Enrolled eligible students at LEA in subgroup				965	96
m. Two or more races: # Eligible students in subgroup receiving or supported by the educational technology				17	17
n. Other student subpopulation: # Enrolled eligible students at LEA in subgroup				0	0
n. Other student subpopulation: # Eligible students in subgroup receiving or supported by the educational					
technology				0	0
n. Other student subpopulation: Specify "other" subpopulation				n	0

USDE ESSER Compliance Reports ODS

101921 : Tomball ISD



Logged in as Xochitl Salazar

USDE

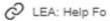
District: Tomball ISD



310 S Cherry St Tomball, TX 77375-666 (281) 357-3100 Phone (281) 357-3128 Fax

USDE ESS













D LEA: Year Th

Administration

Administrator names are based on role ID reporting on the

Superintendent/Chief Admin Office/Chief Exec Officer/Pres

Student Demographics (2021 - 2022 Summer PEII

file loaded 11/04/2022)

Gender

Female

Male

Ethnicity

Hispanic-Latino

Race

American Indian - Alaskan Native

Asian

Black - African American

Native Hawaiian - Pacific Islander

White

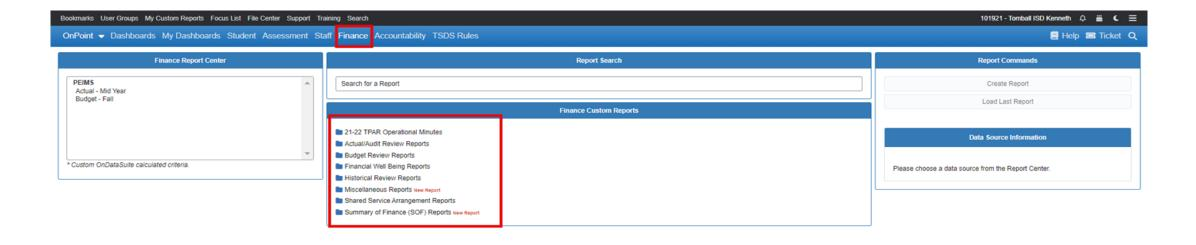
Staff FTE Counts and Salary Report for 2022 for All Campuses

		2021 - 2022			
itaff		Total Base Pay	Average Base Pay		
Total Staff	2,547.11	\$131,599,183	\$51,666		
Professional Staff	1,599.91	\$105,438,900	\$65,903		
Teachers	1,273.10	\$78,693,049	\$61,812		
(087) - Teacher	<u>1273.10</u>	\$78,693,049	\$61,812		
Professional Support	241.90	\$17,679,604	\$73,086		
(006) - Audiologist	0.54	\$39,215	\$72,620		
(007) - Corrective Therapist	1.02	\$73,924	\$72,475		
(008) - School Counselor Provides guidance and counseling services to students	35.27	\$2,700,552	\$76,568		
(011) - Educational Diagnostician	17.24	\$1,308,682	\$75,910		
(013) - Librarian	20.00	\$1,406,179	\$70,309		
(016) - Occupational Therapist	4.57	\$346,591	\$75,840		
(017) - Orientatn/Mobility Spec	0.98	\$61,119	\$62,366		
(018) - Physical Therapist	0.22	\$16,984	\$77,200		





ODS Reports Tomball Federal Team Uses



Region 4 © 2024, On Data Suite Version OP-12.19.0



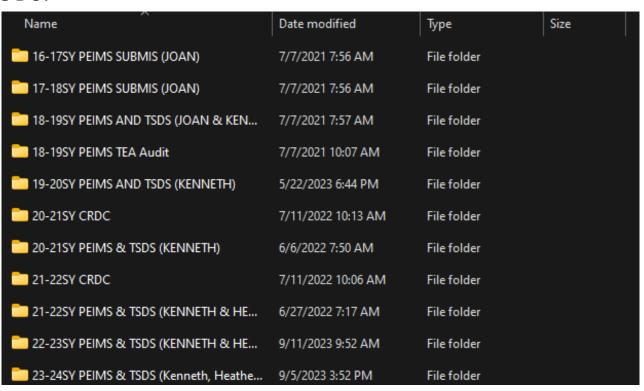


ODS Reports Tomball Federal Team Uses



Tomball ISD Success with ODS

 TISD has invested in archiving all of the PEIMS and Core XML files. This is so we can load all the data into ODS.

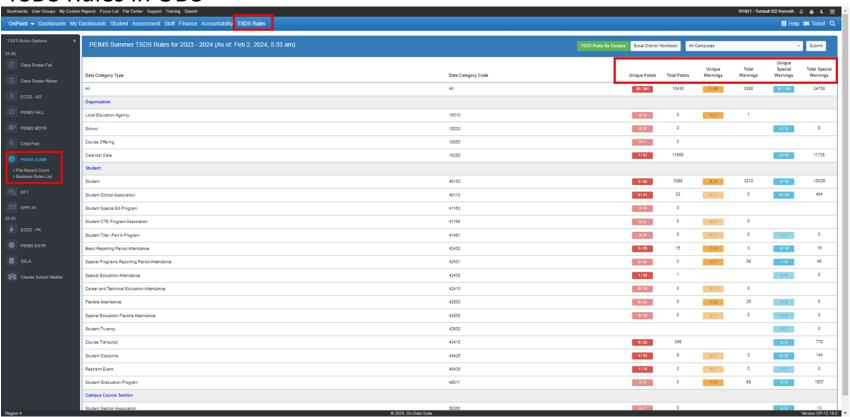


Tomball ISD Success with ODS

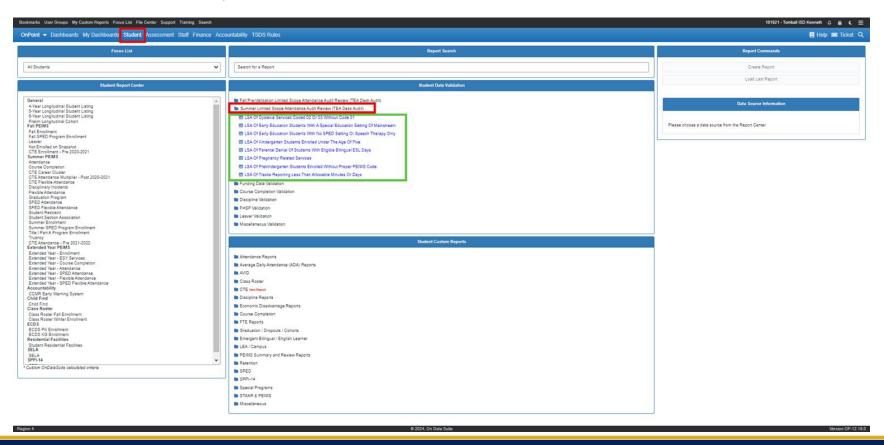
 TISD has invested in archiving all of the PEIMS and Core XML files. This is so we can load all the data into ODS.



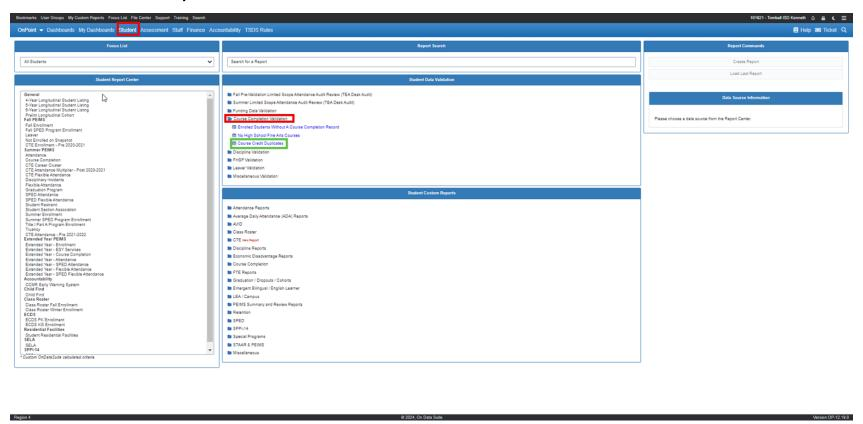
- TISD is working on full Summer PEIMS Files.
 - TSDS Rules in ODS



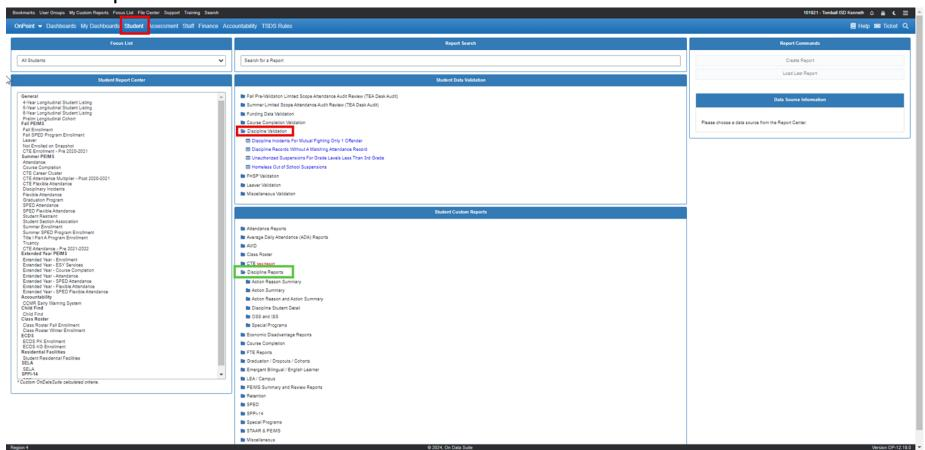
- TISD is working on full Summer PEIMS Files.
 - Summer Limited Scope Attendance Audit Review (TEA Desk Audit)



- TISD is working on full Summer PEIMS Files.
 - Course Completion Validation



- TISD is working on full Summer PEIMS Files.
 - Discipline Validation



Early Submissions Verifications with ODS

TISD is working on these other submissions as well and running reports from ODS.





Thank you!!