Student Summer PEIMS

Writing Queries in the Student Report Center

April 24, 2025

Presenter: Jennifer Allen, Northwest ISD District PEIMS Coordinator

- Northwest ISD is located north of Fort Worth by the Texas Motor Speedway
- Part of Region XI
- 234 square miles
- 14 different municipalities
- 3 counties
- 32300 students
- SIS eSchoolPLUS
- ERP eFinancePLUS
- North Texas' fastest growing school district increase of 1200+ students a year



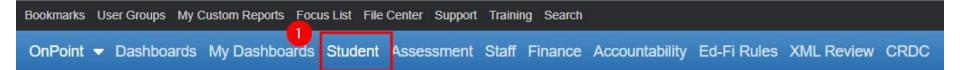
- Working in NISD for 16 years
 - 7 years as PEIMS Coordinator
- TASBO PEIMS Mentor
- TASBO Instructor
- Lead team of the BEST 3 PEIMS Specialists in Texas!

Learning Objectives

Create Ad-Hoc Reports for

- Attendance
- Course Completion
- Discipline
- Graduation
- Learn about Filtering
- Learn about Adding Data after creating a report
- Summer PEIMS Submission data checks through Ad-Hoc Reporting

Writing Queries or Ad-Hoc Reports in OnDataSuite



Student Report Center

congregation organity clothing 6-Year Longitudinal Student Listing Prelim Longitudinal Cohort Fall PEIMS Fall Enrollment Fall SPED Program Enrollment leaver Not Enrolled on Snapshot CTE Enrollment - Pre 2020-2021 Summer PEIMS Attendance Course Completion CTF Career Cluster CTE Attendance Multiplier - Post 2020-2021 CTF Flexible Attendance **Disciplinary Incidents** Elexible Attendance

Attendance School Years 16-17 17-18 18-19 19-20 20-21 21-22 22-23 23-24 24-25 Add Criteria ... Add Criteria (Criteria (Cri

What Data Are You Needing to Verify?

Attendance Data?

Course Completion Data?

Discipline Data?

Graduation Data?

Summer PEIMS Attendance Course Completion CTF Career Cluster CTE Attendance Multiplier - Post 2020-2021 CTF Flexible Attendance **Disciplinary Incidents** Flexible Attendance Graduation Program SPED Attendance SPED Flexible Attendance Student Restraint Student Section Association Summer Enrollment Summer SPED Program Enrollment Title I Part A Program Enrollment Truancy CTE Attendance - Pre 2021-2022



Let's test the waters with Creating Ad-Hoc Reports

Attendance Rate, by Campus, for Economically Disadvantaged Students

Attendance S	School Years							
0 16-17 0 17	7-18 🗆 18-19 🗆 19-20 🗆 20-21 🗆 2	21-22 🗆 22-23 🗆 21-24 🗹 24-25	>				Repo	rt Commands
Criteria 1	Campus All Camp	uses - no filter	• 7	5 t	3 💼	1	Cr	eate Report
Onteria 1	Campus		· 4			•	Load	I Last Report
Criteria 2	Economic Disadvantage	Filter on for just Eco Dis		8 2	5 💼	1		
Display 10 🜩	Filters Per Page	Coding - not 00	Search:	So	lect All/Non		Data So	urce Information
	Code	1 Description		00		11		
	1	Null or Missing Code						
	00	Not identified as economically disad	lvantaged					
	01	Eligible for free meals under the Na Program	tional School Lun	ich and Child	Nutrition			
	02	Eligible for reduced-price meals und Nutrition Program	ler the National S	chool Lunch	and Child			
	99	Other economic disadvantages						
Showing 1 to 5 of	5 Filters		First P	revious	Next	Last		

Attendance by Campus by Economic Disadvantage

Campus	Economic Disadvantage	24–25
061911001 - NORTHWEST H S	99 - Other economic disadvantages	92.8%
061911007 - BYRON NELSON H S	99 - Other economic disadvantages	93.2%
061911008 - TARRANT COUNTY JJAEP	99 - Other economic disadvantages	88.7%
061911010 - JAMES M STEELE EARLY COLLEGE H S	99 - Other economic disadvantages	96.2%
061911011 - V R EATON H S	99 - Other economic disadvantages	93.0%
061911012 - LEGACY LEARNING CENTER	99 - Other economic disa	92.7%
061911042 - MEDLIN MIDDLE	01 - Eligible for free meat You can click on these	94.8%
	02 - Eligible for reduced-r blue hyperlinks to drill	96.6%
061911043 - GENE PIKE MIDDLE		93.5%
	02 - Eligible for reduced-	95.3%
061911044 - CHISHOLM TRAIL MIDDLE	01 - Eligible for free meat data	93.2%
	02 - Eligible for reduced-	95.0%
061911045 - JOHN M TIDWELL MIDDLE	01 - Eligible for free meals under the National School Lunch a	94.0%
	02 - Eligible for reduced-price meals under the National Schoo	95.5%
061911046 - TRUETT WILSON MIDDLE	01 - Eligible for free meals under the National School Lunch a	92.9%
	02 - Eligible for reduced-price meals under the National Schoo	95.8%
	99 - Other economic disadvantages	53.3%
061911047 - LEO ADAMS MIDDLE	01 - Eligible for free meals under the National School Lunch a	94.1%
	02 - Eligible for reduced-price meals under the National Schoo	95.9%
061911048 - CW WORTHINGTON MIDDLE	01 - Eligible for free meals under the National School Lunch a	94.8%
	02 - Eligible for reduced-price meals under the National Schoo	96.2%
061911101 - HASLET EL	01 - Eligible for free meals under the National School Lunch a	94.0%
	02 - Eligible for reduced-price meals under the National Schoo	95.5%
	99 - Other economic disadvantages	93.6%

ws 25	Column Optio	ns Focus List	ノ							Search	
D 1	Student ID	LocaLID	r Last	First 1	Mid	Gender 🔶	Grade 🕎	Eth / Race 🕆	D.О.В. ↑	Campus 🕆	Eco Dis
25	24-25	24-25	24-25	24-25	24-25	24-25	24-25	24.25	24-25	24-25	24-25
		Choos	e colur	n Optic	ons to a	add/dele	ete	International Academic	and a	(061911043) - Gene Pike Middle	Eligible for reduced-price meals under the National School Lunch and Child Nutrition Program
	1 Company of the second s		om rep					There is the set of th	-	(061911043) - Gene Pike Middle	Eligible for reduced-price meals under the National School Lunch and Child Nutrition Program
		1.00.00	12222	-	1.110	-	8	(Hopperchafter	derstant	(061911043) - Gene Pike Middle	Eligible for reduced-price meals under the National School Lunch and Child Nutrition Program
		and the second se	and the second s	101-021	The second s	Termine Contraction	7	Sec. of Sec.	-0104200	(061911043) - Gene Pike Middle	Eligible for reduced-price meals under the
	-										National School Lunch and Child Nutrition Program

Showing 1 to 25 of 56 entries

Previous 1 2 3 Next

ncel	Add New C	column Load Column Set Save Column Set	Manage Saved Column Sets					1			Submit Ch
love	Delete	Title	Year	Data Set	Record	Submission	Display Type	Hidden	Grouping	Filtered	Save
		SID		Student	Attendance						
=	Ō	TX Unique Student ID	24-25 💌	Student	Identification		Code 🔹				
=	Ō	Local ID	24-25 🔹	Student	Identification	Summer 👻	Code 🔹				
	Ô	Last	24-25 🔹	Student	Identification		Code 🔹				
-	Ō	First	24-25 🔻	Student	Identification		Code 🔹				
	Ō	Mid	24-25 🔻	Student	Identification		Code 🔹				
	Ō	Gender	24-25 🔻	Student	Student Demographic	1	Description 👻				
-	Ô	Grade	24-25 🔻	Student	Student Demographic		Description -			Z	
	Ō	Eth / Race	24-25 💌	Student	Student Demographic		Description -				

Report Filters

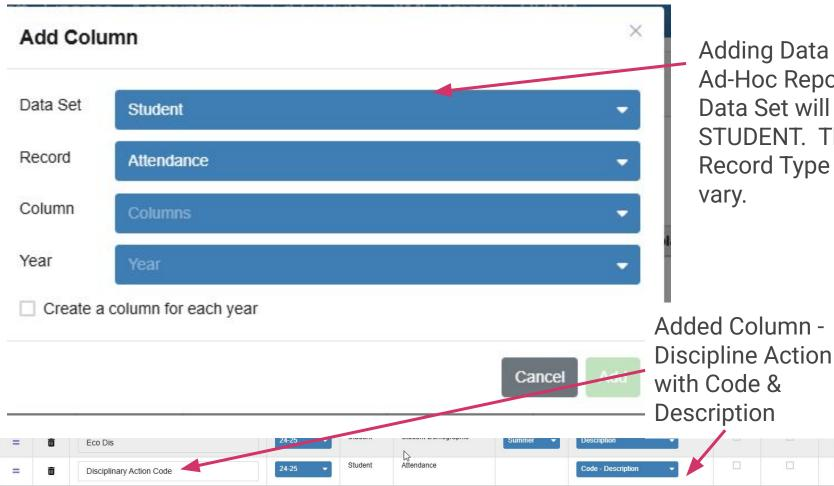
• Attendance Year matches (24-25)

Economic Disadvantage matches (02)

• Campus matches (061911043)



Tools -



Adding Data to Ad-Hoc Report Data Set will be STUDENT. The Record Type will

~

Click Tools - Export to Excel

Previous

3 Next

Student Attendance 24-25 for Campus Code (061911043) Economic Disadvantage Code (02) List

SID ↑	TX Unique 个 Student ID	Local ID 🔶 个	Last 个	First 🕆	Gender 🔶 个	Grade 🔶 🕆	Eth / Race 🔶 个	Campus 🕎	Eco Dis 🔶 🔶	Disciplinary Action Code
24-25	24-25	24-25	24-25	24-25	24-25	24-25	24-25	24-25	24-25	24-25
								T INC INICOLO	National School Lunch and Child Nutrition Program	
	11000100	100.084	10000		las.	6	-	(061911043) - Gene Pike Middle	Eligible for reduced- price meals under the National School Lunch and Child Nutrition Program	
	-markets	100.00			-	7	Division	(061911043) - Gene Pike Middle	Eligible for reduced- price meals under the National School Lunch and Child Nutrition Program	
		1.000	Second se		-	7	hone	(061911043) - Gene Pike Middle	Eligible for reduced- price meals under the National School Lunch and Child Nutrition Program	(05) - Out-of-school suspension
	10.00.000	10000	-	~~~	-	6	-	(061911043) - Gene Pike Middle	Eligible for reduced- price meals under the National School Lunch and Child Nutrition Program	(06) - In-school suspension and related services
				Trapate	-	7	10010120-0	(061911043) - Gene Pike Middle	Eligible for reduced- price meals under the National School Lunch and Child Nutrition Program	(05) - Out-of-school suspension (06) - In-school suspension and related services

Showing 26 to 50 of 56 entries

Attendance Rate, by Campus, for Economically Disadvantaged Students with Discipline Action Codes (ISS, OSS, DAEP)

Discipline Incidents by Action Reason and Location

	Student Criteria F	filters						Report Comm Create Rep	
Disciplinary	Incidents School Years	Cancel Data Source Info	rmation						
□ 16-17 □ 1	7-18 🗆 18-19 🗆 19-20 🗆 20-21 🗆 21-22 🗔 :	22-23 🗆 23-	24 🗹 2	4-25				ase choose a data sou oort Center.	rce from the
Criteria 1	Campus	•	∇	ŀ	☆	Ô	1		
Criteria 2	Disciplinary Action Reason		•	8	☆	Ô	1		
Criteria 3	Behavior Location	•	T	8	☆	Ô	1		
Add Criteri	a								

Disciplinary Incidents by Campus by Disciplinary Action Reason by Behavior Location

Campus	Disciplinary Action Reason	Behavior Location		24-25
061911001 - NORTHWEST H S	02 - Conduct Punishable As A Felony	00 - Not Applicable		1
		01 - On Campus		1
	05 - Possessed, Sold, Used, Or Was Under The Influence Of An A	00 - Not Applicable		1
		01 - On Campus		2
	08 - Retaliation Against School Employee	01 - On Campus		7
	11 - Brought Firearm To School Or Unlawful Carrying Of Handgun	01 - On Campus		1
	21 - Violation Of Stu Code Of Conduct Not Under TEC 37.002(b),	00 - Not Applicable		638
	22 - Criminal Mischief	00 - Not Applicable		1
	26 - Terroristic Threat	01 - On Campus		3
	27 - Assault Under Penal Code 22.01(a)(1) Against School Distr	00 - Not Applicable		1
		01 - On Campus		2
	28 - Assault Under Penal Code 22.01(a)(1) Against Non School D	00 - Not Applicable		3
		01 - On Campus		15
	35 - False Alarm/False Report	01 - On Campus		2
	41 - Fighting/Mutual Combat Excludes All Offenses Under Penal	00 - Not Applicable		32
	60 - Harassment Agst Emp of Sch Dist Under TX PC 42.07(a)(1),	01 - On Campus		1
	62 - Possessed, Sold, Gave, Used, Delivered, Or Under Infl Of	00 - Not Applicable		3
		01 - On Campus		77
	63 - Possessed, Sold, Gave, Delivered, Or Used E-Cigarette	01 - On Campus	Ν	6

You can use this report to quickly find Behavior Location Codes that are not TEA valid for PEIMS Submission

Course Completion by Course Completion Indicator and Sequence

	Student Criteria Fi	lters						Report Comman	ds
Course Con	npletion School Years							Create Report	
□ 16-17 □ 1	17-18 🗆 18-19 🗆 19-20 🗆 <mark>2</mark> 0-21 🗆 21-22 🗆 2	2-23 🗆 23-	24 🗹 2	4- <mark>2</mark> 5				Data Source Inform Please choose a data source	
Criteria 1	Campus	+	V	•	☆	Ō	1	Report Center.	
Criteria 2	Course Completion Indicator	•	∇	6	☆	â	1		
	Course Sequence	•	V	6	☆	Ô	1		

Course Completion by Campus by Course Completion Indicator by Course Sequence

Campus	Course Completion Indicator	Course Sequence	24–25
061911001 - NORTHWEST H S	1 - Participant in pgm or svc	0 - One Semester Course	1,431
		1 - First half, 2 Semester Course	31,026
		D0 - Single Semester Dual Credit Course	45
		D1 - First Half of a Two Semester Dual Credit Course	1,390
061911007 - BYRON NELSON H S	1 - Participant in pgm or svc	0 - One Semester Course	1,519
		1 - First half, 2 Semester Course	33,666
		D0 - Single Semester Dual Credit Course	131
		D1 - First Half of a Two Semester Dual Credit Course	1,775
061911010 - JAMES M STEELE EARLY COLLEGE H S	1 - Participant in pgm or svc	0 - One Semester Course	10
		1 - First half, 2 Semester Course	3,176
		2 - Second half, 2 Semester Course	3
		D0 - Single Semester Dual Credit Course	465
		D1 - First Half of a Two Semester Dual Credit Course	344
061911011 - V R EATON H S	1 - Participant in pgm or svc	0 - One Semester Course	1,762
		1 - First half, 2 Semester Course	37,532
		D0 - Single Semester Dual Credit Course	257
		D1 - First Half of a Two Semester Dual Credit Course	934
		D2 - Second Half of a Two Semester Dual Credit Course	3
061911042 - MEDLIN MIDDLE	1 - Participant in pgm or svc	0 - One Semester Course	158
		1 - First half, 2 Semester Course	1,908
		D1 - First Half of a Two Semester Dual Credit Course	6
061911043 - GENE PIKE MIDDLE	1 - Participant in pgm or svc	0 - One Semester Course	111
		1 - First half, 2 Semester Course	1,534

FHSP Participant Code by Grade Level by Campus

	Student Criteria Filters							Report Commands
Graduation	Program School Years							Create Report
0 16-17 0 1	17-18 🗆 18-19 🗆 19-20 🗆 20-21 🗆 21-22 🗆 22-23 🗆 23-24 🗹 24	-25						Data Source Information
Criteria 1	Campus (Grad Program Record)	¥	V	•	☆	â	1	Please choose a data source from th Report Center.
Criteria 2	FHSP Participant (Grad Program Record)	•	V	•	☆	Ô	1	
Criteria 3	Grade	•	∇	•	☆	Ô	1	
Add Criteri	a						-	

Graduation Program by Campus (Grad Program Record) by FHSP Participant (Grad Program Record) by Grade

Campus (Grad Program Record)	FHSP Participant (Grad Program Record)	Grade	24–25
061911001 - NORTHWEST H S	0 - Student is not Pursuing or Participating (Submissions 1 a	09 - 9	1
		12 - 12	25
	1 - Student is Pursuing (Submission 3 Only)	09 - 9	788
		10 - 10	780
		<mark>11 - 11</mark>	644
		12 - 12	585
061911005 - DENTON CO J J A E P	1 - Student is Pursuing (Submission 3 Only)	09 - 9	1
061911007 - BYRON NELSON H S	0 - Student is not Pursuing or Participating (Submissions 1 a	09 - 9	2
		10 - 10	2
		11 - 11	1
		12 - 12	19
	1 - Student is Pursuing (Submission 3 Only)	09 - 9	801
		10 - 10	793
		11 - 11	747
		12 - 12	691
061911008 - TARRANT COUNTY JJAEP	1 - Student is Pursuing (Submission 3 Only)	11 - 11	1
061911010 - JAMES M STEELE EARLY COLLEGE H S	1 - Student is Pursuing (Submission 3 Only)	09 - 9	105
		1 0 - 10	88
		<mark>11 - 11</mark>	75
		12 - 12	41

Summer Enrollment by Grade by Dyslexia Risk Code by Dyslexia Screening Exception Reason

							Report Commands
rollment School Years							Create Report
7-18 🗆 18-19 🗆 19-20 🗆 20-21 🗆 21-22 🗆 22-23 🗆 23-24 🗹	24-25					St. Gardenna	Data Source Information
Grade	•	T		☆	Î		11
Dyslexia Risk Code	•	∇	•	☆	Î	\$	
Dyslexia Screening Exception Reason	*	V	•	☆	Ô	\$	
a						-	
	 7-18 □ 18-19 □ 19-20 □ 20-21 □ 21-22 □ 22-23 □ 23-24 Grade Dyslexia Risk Code Dyslexia Screening Exception Reason 	7-18 18-19 19-20 20-21 21-22 22-23 23-24 24-25 Grade ▼ Dyslexia Risk Code ▼ Dyslexia Screening Exception Reason ▼	7-18 18-19 19-20 20-21 21-22 22-23 23-24 24-25 Grade Dyslexia Risk Code Dyslexia Screening Exception Reason 	7-18 18-19 19-20 20-21 21-22 22-23 23-24 24-25 Grade Dyslexia Risk Code <	7-18 19-20 20-21 21-22 23-24 24-25 Grade ▼ ▼ ■ ☆ Dyslexia Risk Code ~ ▼ © ☆ Dyslexia Screening Exception Reason ~ ▼ © ☆	7-18 18-19 19-20 20-21 21-22 23-24 24-25 Grade <	7-18 19-20 20-21 21-22 22-23 23-24 24-25 Please Report Grade <

Grade	Dyslexia Risk Code	Dyslexia Screening Exception Reason	24–25
EE - Early Education	! - Null or Missing Code	0	368
PK - Pre-Kindergarten	! - Null or Missing Code	1	1,175
KG - Kindergarten	! - Null or Missing Code	- I	2,351
	01 - Screened and determined to be not at risk for dyslexia or	1	15
	02 - Screened and determined to be at risk for dyslexia or rel	1	(1)
	03 - Not screened for dyslexia or related disorders	1	80
01 - 1	! - Null or Missing Code	1	237
	01 - Screened and determined to be not at risk for dyslexia or	1	1,586
		01 - Grade 1 Student Withdrew from the LEA On or Before Januar	2
	02 - Screened and determined to be at risk for dyslexia or rel	1	340
		01 - Grade 1 Student Withdrew from the LEA On or Before Januar	1
		04 - Student Currently Identified and Receives Dyslexia Services	1
		06 - Dyslexia Screening included in Special Education Evaluati	1
	03 - Not screened for dyslexia or related disorders	1	22
		01 - Grade 1 Student Withdrew from the LEA On or Before Januar	26
		02 - Kindergarten Student Withdrew from the LEA On or Before t	(1)
		03 - Grade 1 Student Enrolled in the LEA After January 31st (G	11
		04 - Student Currently Identified and Receives Dyslexia Services	37
		05 - Dyslexia Screening Inappropriate for the Child (Documente	20
		06 - Dyslexia Screening included in Special Education Evaluati	139
		12 - Other (Reason Not Listed Above; Documentation Required, P	2
)2 - 2	! - Null or Missing Code	() () () () () () () () () () () () () (2,582
)3 - 3	I - Null or Missing Code	0	2,559
04 - 4	! - Null or Missing Code		2,543

Summer Enrollment by Grade by Dyslexia Risk Code by Dyslexia Screening Exception Reason

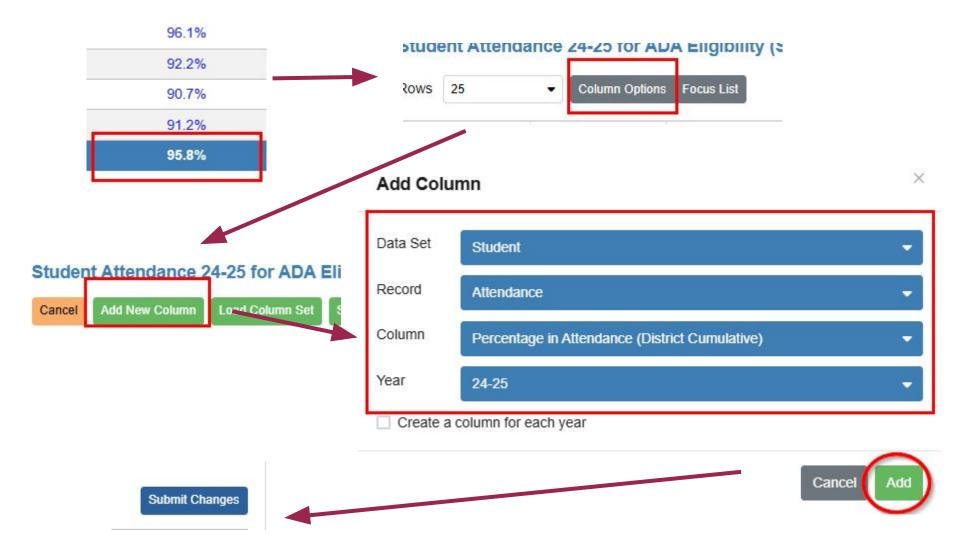
		Student Criteria Filter	rs					
Attendance	School Years							
□ 16-17 □ 1	7-18 🗌 18-19 🗌 1	9-20 🗆 20-21 🗌 21-22 🗌 22-2	3 🗆 23-	24 🗹 24	4-25			
Criteria 1	ADA Eligibilit	y (Summer Enrollment)	•	T	8	☆	Ô	\$
Display 10 🗢	Filters Per Page	Use the 2nd Option in		Search:			t All/Non	
	Code	dropdown		igibility (igibility ((
	I	Null or Missing Cod	e					
	0	Enrolled, not in membership						
	1	Elig for full day attendance						
	2	Elig for half day attendance						
	3 Elig transfer student-full day							
	4 Ineligible - full day							
5 Ineligible - half day								
	6	Elig transfer student-half day						
	7	Elig - flexible attendance program participation						
	8	Ineligible - flexible attendance program participation						
Showing 1 to 10	of 11 Filters		First	Previo	ous 1	2	Next	Last
Criteria 2	Campus		•	∇	6	☆	Ô	1

Report Commands Create Report Cancel Data Source Information Please choose a data source from the Report Center.

Transfer Students ADA Percentage

1





Student Attendance 24-25 for ADA Eligibility (Summer Enrollment) Code (3, 6) Campus Code List

Search									
SID 个	TX Unique Student 🕆 ID	Local ID 🔶	Last 🔨	First 个	Grade 个	Campus 🕆	ADA Eligibility (Summer Enrollment)	PIA (District ↑ Cumulative)	
24-25	24-25	24-25	24-25	24-25	24-25	24-25	24-25	24-25	
rei liste	ECO-POID-	10/040	Transpoor	(2100	10	provide states, subsector	(3) - Elig transfer student- full day	81.43	
10.00	110.000	171.58	To an an	100	5	10-10-103-103 Market	(3) - Elig transfer student- full day	82.86	
CHEFTICH .	Tool (Treat-	07008	frames.	- Annalise	9	Sector Story, April	(3) - Elig transfer student- full day	84.29	
1.1.1.1.1	and series.	18854	1000	Tere:	12		(3) - Elig transfer student- full day	85	

It is a helpful report that you can give to your District Transfer department to share data with them regarding attendance percentages for approved transfer students.

Get Creative with your Ad-Hoc reports! You can't break anything so try creating reports!





Jennifer Allen

Northwest ISD

District PEIMS Coordinator

jallen01@nisdtx.org

817-215-0933