# **OnDataSuite®**

## **CCMR Outcome Bonus Funding Data Review**

May 8, 2025

#### **Today's Workshop**

Overview of using OnDataSuite (ODS) Finance and Accountability reporting as it relates to CCMR OutComeBonus. The ODS reporting is primarility based upon the extent the ODS Accountability – CCMR Early Warning System is utilized.

#### Objectives:

- provide Finance reporting for CFOs assistance with the Summary of Finance template projections.
- provide Accountability estimates for CCMR Administrators to track students qualification for future CCMR OB Funding.

Please note: As of 24-25 and Ed-Fi reporting the PEIMS data needs to be flowing into ODS to begin looking at the data and reports.

If any files or data is missing, the reports will still generate but have incomplete, inaccurate, or no data



## **Getting Started - OnDataSuite Training References**

https://kb.ondatasuite.com/ or by clicking on Help from your OnDataSuite

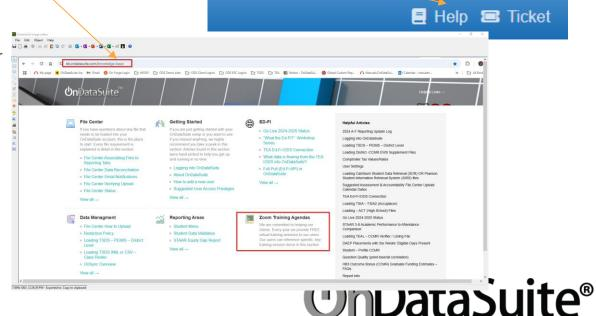
screen in the top right corner

Training presentation available under

Zoom Training Agendas

#### Zoom Training Agenda's

We are committed to helping our clients. Every year we provide FREE virtual training sessions to our users. Our users can reference specific, key training session items in this section.



999001 - Learning ISD Jeffri

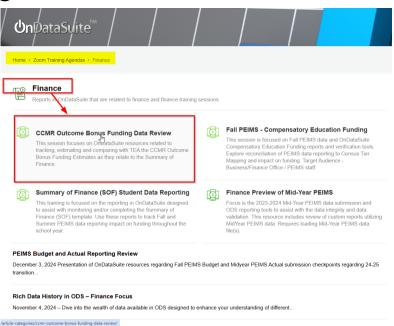
#### OnDataSuite Knowledge Base

- Select Zoom Training Agendas
  - Select Finance
    - Select CCMR Outcome Bonus Funding Data Review



#### **CCMR Outcome Bonus Funding Data Review**

This session focuses on OnDataSuite resources related to tracking, estimating and comparing with TEA the CCMR Outcome Bonus Funding Estimates as they relate to the Summary of Finance.





#### **CCMR OB TEA Resources**

#### **CCMR Accountability vs Outcomes Bonus**



CCMR	CCMR in	CCMR in						
Indicator	Accountability	Outcomes Bonus						
College Ready	Meets Texas Success Initiative (TSI) criteria or Earns dual course credits or Meets criteria on AP/IB exams or Sor Earns an associate degree or Qualifies for OnRamps course credits	Earns an associate degree by August 31" immediately following high school graduation ————————————————————————————————————						
Career Ready	Earns an industry-based certification and aligned program of study completer* or Graduates with completed IEP and workforce readiness or Graduates with a manufacture of a discount of a	Meets ACT, SAT, or TSI college readiness criteria (college prep courses not applicable), and Earns an industry-based certification* or earns a level I or level II certificate by August 31" immediately following high school graduation						
Military Ready	Enlists in the U.S. Armed Forces/Texas National Guard Not Applicable for 2019-2022 graduats. 2023 Graduates will be reported for 2024 Accountability	Enlists in the U.S. Armed Forces/Texas National Guard Not Applicable for 2019-2022 graduates 2023 graduates will be reported for 2024 Outcomes Bonus						

see Phase-in Schedule for Sunsetting IBCs and alignment with Programs of Study in Chapter 2 of the 2024 ccountability Manual (p.18-19). IBC + Program of Study Completer (3-year phase in) will begin with the class of 2024 or 2025 accountability. The program of study requirement for IBCs does not apply to CCMR Outcomes Bonus.

Graduating Class	Accountability Reported	Outcomes Bonus Reported						
2021-22 Graduates	2023 - delayed	Final 2022 - Fall 2024						
2022-23 Graduates	2024 - Fall 2024	Final 2023 - Fall 2025						
2023-24 Graduates	2025 - Fall 2025	Final 2024 - Fall 2026						
2024-25 Graduates	2026 - Fall 2026	Final 2025 - Fall 2027						
2025-26 Graduates	2027 - Fall 2027	Final 2026 - Fall 2028						

https://tea.texas.gov/texas-schools/accountability/academic-accountability/performance-reporting/ccmr-in-accountability-vs-outcomes-bonus.pdf

TAA April 11, 2024 – CCMR OB Funding Timeline and Early Counts File Provides latest details

IBC Phase In qualifications variance to Accountability



#### CCMR Outcomes Bonus – OnDataSuite Overview

- Reporting to assist with estimating the College,
   Career, Military Readiness (CCMR) Outcomes Bonus
- 2 year data lag
  - 2023 graduates will be reflected on the 2024-2025 SOF
  - TEA released preliminary Early Counts for 2023 graduates –
     September, 2024.
  - TEA Outcome Bonus Files can be uploaded and reported
- Military inclusion returned as of 2023 graduates, not for prior years
- Potential Higher Ed Enrolled estimate, may have a variance when final report from TEA is released
- IBC qualifications are less stringent for Outcome Bonus

UnDataSuite®

## Finance – Summary of Finance Reporting

**Finance Custom Reports** 

- 21-22 TPAR Operational Minutes
- Actual/Audit Review Reports
- Budget Review Reports
- Financial Well Being Reports
  - E General Fund Revenues and Expenditures Compared to Enrollment
  - E Per Pupil Expenditures All Funds
  - ⊞ Total Staff and Total Student By School Year
  - III M & O Tax Rate and Fund Balance in the General Fund By Fiscal Year
- Historical Review Reports
- Miscellaneous Reports
- Shared Service Arrangement Reports
- Summary of Finance (SOF) Reports
- CCMR Outcome Bonus
  - ## HB3 Outcome Bonus (CCMR) Graduate Funding Estimate
  - TEA Outcome Bonus (CCMR) Funding Report
- Comptroller Property Reports
- HB3 Compensatory Education
- Student Funding Detail Reports
- Summary of Finance Summary
  - B Summary of Finance Student Data Summary

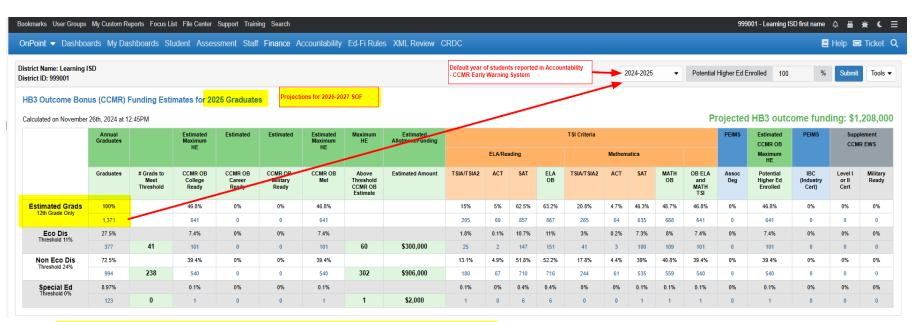
Data Sources:

Estimate report – CCMR EWS requirements

TEA report - Load TEAL Outcome Bonus file

Student Data Summary – identifies data source as TEA or Estimate

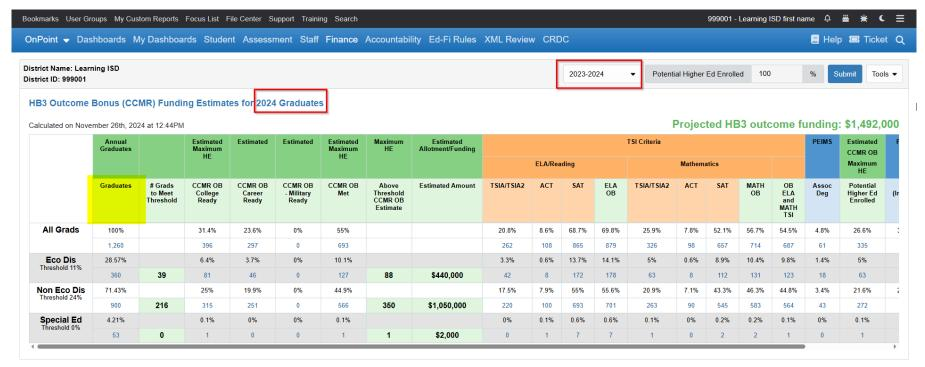




Default report to latest year student graduate... (note (Estimated Grads count)



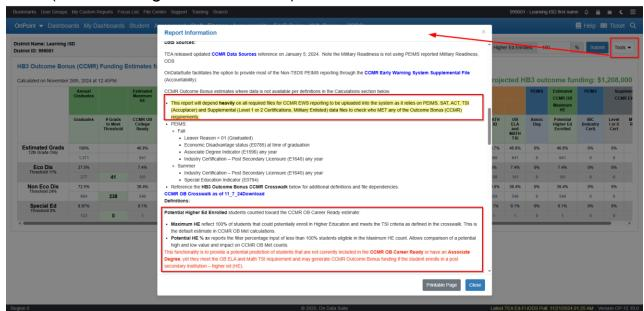
SOF Funding Year is Graduate year + 2 (SOF 2026-2027)





#### Report Features:

Filter (Potential Higher Ed Enrolled)





#### Report Features:

Project HB3 outcome funding \$

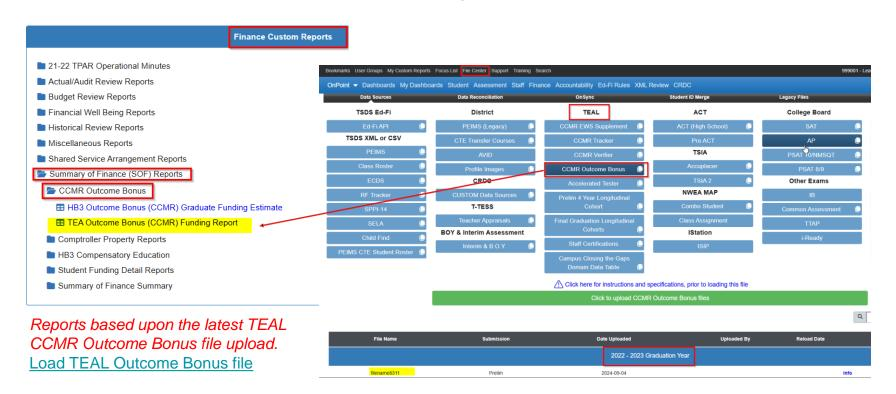
strict Name: Learning ISD strict ID: 999001										2024-2025	•	Pote	ential Highe	er Ed Enrol	lled 10	0 9	Submi	Tool			
B3 Outcome Bon	,		stimates fo	or 2025 <b>G</b> ra	aduates											Proje	cted H	B3 out	come fur	ding: \$1	,208,0
	Annual Graduates		Estimated Maximum	Estimated	Estimated	Estimated Maximum	Maximum HE	Estimated Allotment/Funding	TSI Criteria									PEIMS	Estimated CCMR OB	PEIMS	Supplen CCMR E
			HE		CCMR OB - Military Ready	CCMR OB Met	Above Threshold CCMR OB Estimate	Estimated Amount	ELA/Reading							Maximum HE		CCMR EV			
	Graduates	iuates # Grads to Meet Threshold	CCMR OB College Ready	CCMR OB Career Ready					TSIA/TSIA2	ACT	SAT	ELA OB	TSIA/TSIA2	ACT	SAT	MATH OB	OB ELA and MATH TSI	Deg High	Potential Higher Ed Enrolled	IBC (Industry Cert)	Level I or II Cert
Estimated Grads	100%		46.8%	0%	0%	46.8%			15%	5%	62.5%	63.2%	20.8%	4.7%	46.3%	48.7%	46.8%	0%	46.8%	0%	0%
12th Grade Only	1,371		641	0	0	641			205	69	857	867	285	64	635	668	641	0	641	0	0
Eco Dis	27.5%		7.4%	0%	0%	7.4%			1.8%	0.1%	10.7%	11%	3%	0.2%	7.3%	8%	7.4%	0%	7.4%	0%	0%
Threshold 11%	377	41	101	0	0	101	60	\$300,000	25	2	147	151	41	3	100	109	101	0	101	0	0
Non Eco Dis	72.5%		39.4%	0%	0%	39.4%			13.1%	4.9%	51.8%	52.2%	17.8%	4.4%	39%	40.8%	39.4%	0%	39.4%	0%	0%
Threshold 24%	994	238	540	0	0	540	302	\$906,000	180	67	710	716	244	61	535	559	540	0	540	0	0
Special Ed Threshold 0%	8.97%		0.1%	0%	0%	0.1%			0.1%	0%	0.4%	0.4%	0%	0%	0.1%	0.1%	0.1%	0%	0.1%	0%	0%
rineshold 0%	123	0	1	0	0	1	1	\$2,000	1	0	6	6	0	0	1	1	1	0	1	0	0

#### Estimated Allotment/Funding

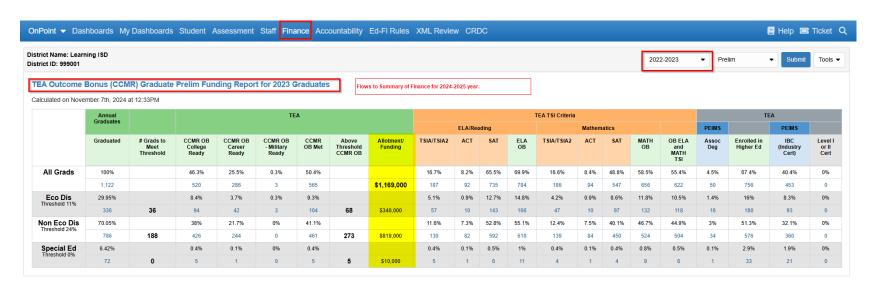
- Funding is estimated for this count of students by the following categories Above Threshold Estimate
  - Economically Disadvantaged: \$5,000 per student above the threshold
  - Not Economically Disadvantaged: \$3, 000 per student above the threshold
  - Special Education: \$2,000 per student meeting the criteria



### TEA Outcome Bonus Funding Report



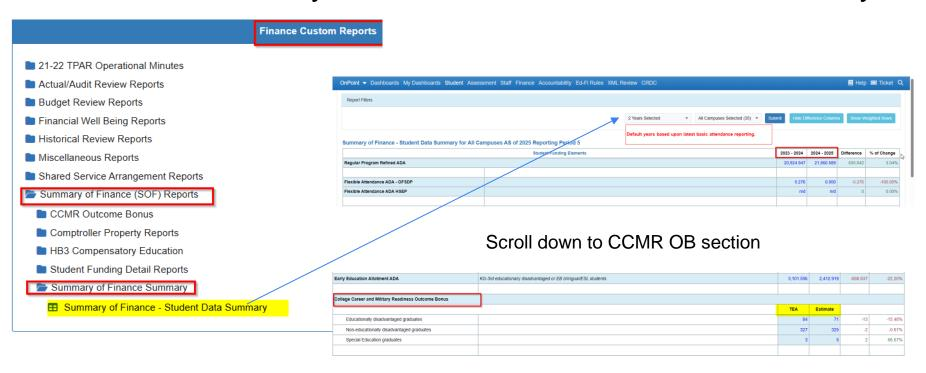
## **TEA Outcome Bonus Funding Report**



This is a lagging report based upon the latest published TEA Early Counts or Final counts CCMR OB Student Roster loaded from TEAL (*currently as of September 2024 reporting 2023 Early Count graduates and qualifications*).

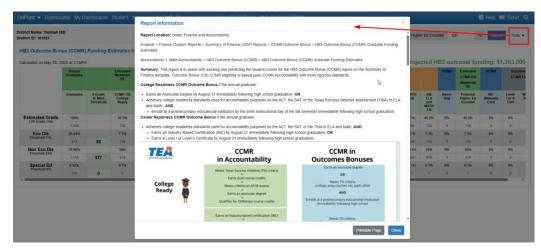
This data is now reporting in <u>TPRS</u> – Note there will be slight variances to ODS due to student dataset differences with TFA.

#### Finance – Summary of Finance – Student Data Summary



## **Report Drilldowns**

- Each of report has drilldown functionality (blue hyperlink)
  - Some will drill into a student list
  - Some will drill into the respective aggregate report
- Each Report has detailed explanations on data source, calculations, definitions and features under Tools – Report Info menu (upper right)





## Accountability – HB3 CCMR Outcome BonusReporting

State: Accountability Report Center (All results should be considered preliminary until f CCMR - College, Career & Military Ready A-F Rating System 2025 A-F Rating System 2024 Results Driven Accountability HB3 Outcome Bonus (CCMR) **⊞** HB3 Outcome Bonus (CCMR) Graduate Funding Estimate Same report in Finance TEA Outcome Bonus (CCMR) Files III TEA Outcome Bonus (CCMR) Final Graduate File Viewer III TEA Outcome Bonus (CCMR) Preliminary Graduate File Viewer **Ⅲ** TEA Outcome Bonus (CCMR) Funding Report Same report in Finance STAAR 110% Report OnTAPR State Compensatory Education lead4ward: accountabilityconnect

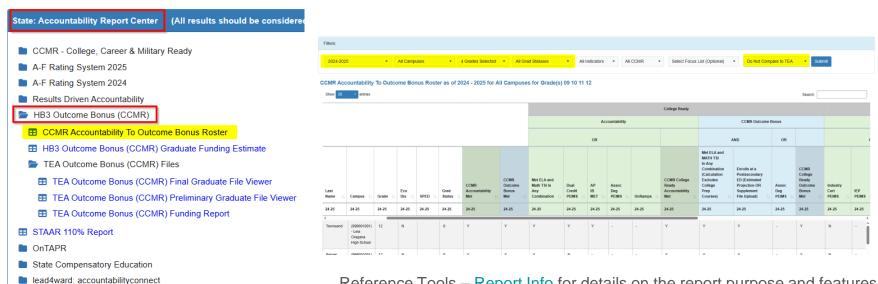
**Data Sources:** 

Estimate report – CCMR EWS requirements

TEA reports – Load TEAL Outcome
Bonus file



#### Accountability – CCMR Accountability to Outcome Bonus Roster

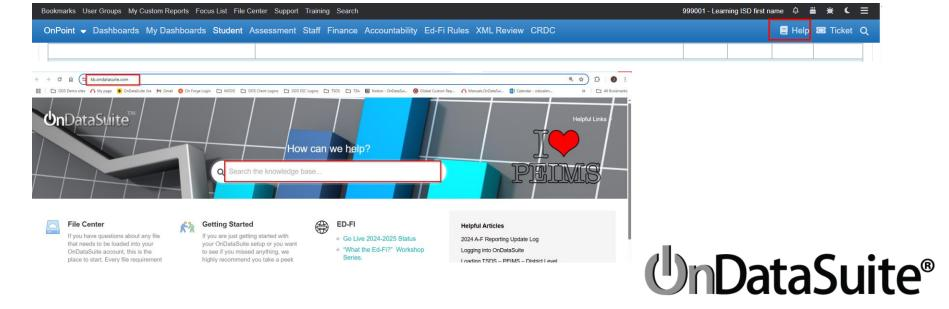


Reference Tools – Report Info for details on the report purpose and features.

#### Don't Forget!!!

## Support and Training - OnDataSuite Knowledge Base

<a href="https://kb.ondatasuite.com/">https://kb.ondatasuite.com/</a> or by clicking on Help from your OnDataSuite screen in the top right corner



#### **Questions**

Thank you!

